Quad timer NE558

DESCRIPTION

The 558 Quad Timers are monolithic timing devices which can be used to produce four independent timing functions. The 558 output sinks current. These highly stable, general purpose controllers can be used in a monostable mode to produce accurate time delays; from microseconds to hours. In the time delay mode of operation, the time is precisely controlled by one external resistor and one capacitor. A stable operation can be achieved by using two of the four timer sections.

The four timer sections in the 558 are edge-triggered; therefore, when connected in tandem for sequential timing applications, no coupling capacitors are required. Output current capability of 100mA is provided in both devices.

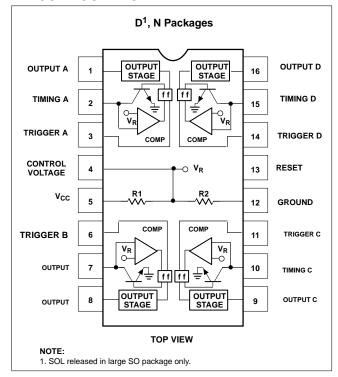
FEATURES

- 100mA output current per section
- Edge-triggered (no coupling capacitor)
- Output independent of trigger conditions
- Wide supply voltage range 4.5V to 16V
- Timer intervals from microseconds to hours
- Time period equals RC
- Military qualifications pending

APPLICATIONS

- Sequential timing
- Time delay generation
- Precision timing
- Industrial controls
- Quad one-shot

PIN CONFIGURATION



ORDERING INFORMATION

| DESCRIPTION | TEMPERATURE RANGE | ORDER CODE | DWG # |
|--|-------------------|------------|-------|
| 16-Pin Plastic Small Outline Large (SOL) Package | 0 to +70°C | NE558D | 0171B |
| 16-Pin Plastic Dual In-Line Package (DIP) | 0 to +70°C | NE558N | 0406C |

ABSOLUTE MAXIMUM RATINGS

| SYMBOL | PARAMETER | RATING | UNIT |
|-------------------|---|-------------|------|
| V _{CC} | Supply voltage | +16 | V |
| P _D | Maximum power dissipation T _A =25°C ambient (still-air) ¹ | | |
| | N package | 1450 | mW |
| | D package | 1090 | mW |
| T _A | Operating ambient temperature range | 0 to +70 | °C |
| T _{STG} | Storage temperature range | -65 to +150 | °C |
| T _{SOLD} | Lead soldering temperature (10sec max) | +300 | °C |

NOTES:

1. Derate above 25°C, at the following rates:

N package at 11.6mW/°C

D package at 8.7mW/°C

Quad timer NE558

DC AND AC ELECTRICAL CHARACTERISTICS

 $T_A = 25^{\circ}C$, $V_{CC} = +5V$ to +15V, unless otherwise specified.

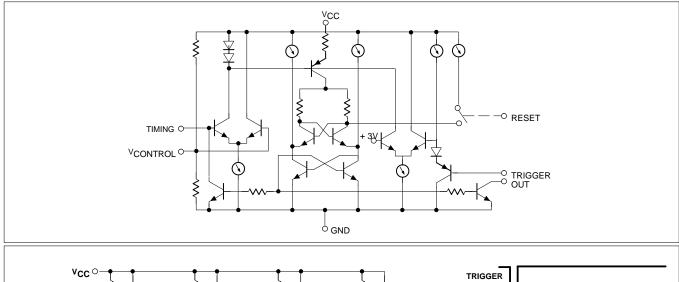
| SYMBOL | PARAMETER | TEGT CONDITIONS | | NE558 | | |
|-------------------------|------------------------------|----------------------------------|-----|-------|-----|------------------|
| | | TEST CONDITIONS | Min | Тур | Max | UNIT |
| V _{CC} | Supply voltage | | 4.5 | | 16 | V |
| I _{CC} | Supply current | V _{CC} =Reset=15V | | 16 | 36 | mA |
| | Timing accuracy (t=RC) | R=2k Ω to 100k Ω , | | | | |
| | | C=1μF | | | | |
| t_A | Initial accuracy | | | ±2 | 5 | % |
| $\Delta t_A/\Delta T$ | Drift with temperature | | | 30 | 150 | ppm/°C |
| $\Delta t_A/\Delta V_S$ | Drift with supply voltage | | | 0.1 | 0.9 | %/V |
| V_{TRIG} | Trigger voltage ¹ | V _{CC} =15V | 0.8 | | 2.4 | V |
| I _{TRIG} | Trigger current | Trigger=0V | | 5 | 100 | μΑ |
| V _{RESET} | Reset voltage ² | | 0.8 | | 2.4 | V |
| I _{RESET} | Reset current | Reset | | 50 | 500 | μΑ |
| V _{TH} | Threshold voltage | | | 0.63 | | ×V _{CC} |
| | Threshold leakage | | | 15 | | nA |
| V _{OUT} | Output voltage ³ | I _L =10mA | | 0.1 | 0.4 | V |
| | | I _L =100mA | | 1.0 | 2.0 | V |
| | Output leakage | | | 10 | 500 | nA |
| t _{PD} | Propagation delay | | | 1.0 | | μs |
| t _R | Rise time of output | I _L =100mA | | 100 | | ns |
| t _F | Fall time of output | I _L =100mA | | 100 | | ns |

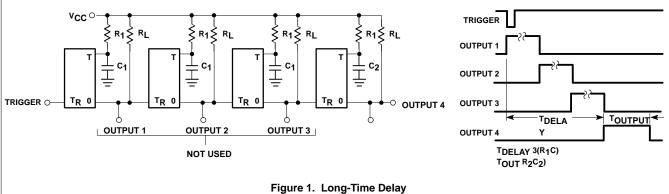
379 August 31, 1994

^{1.} The trigger functions only on the falling edge of the trigger pulse only after previously being high. After reset, the trigger must be brought high The trigger functions only on the failing edge of the trigger pulse only after previously being right. After reset, the trigger mast so stream and then low to implement triggering.
 For reset below 0.8V, outputs set low and trigger inhibited. For reset above 2.4V, trigger enabled.
 The 558 output structure is open-collector which requires a pull-up resistor to V_{CC} to sink current. The output is normally low sinking current.

Quad timer NE558

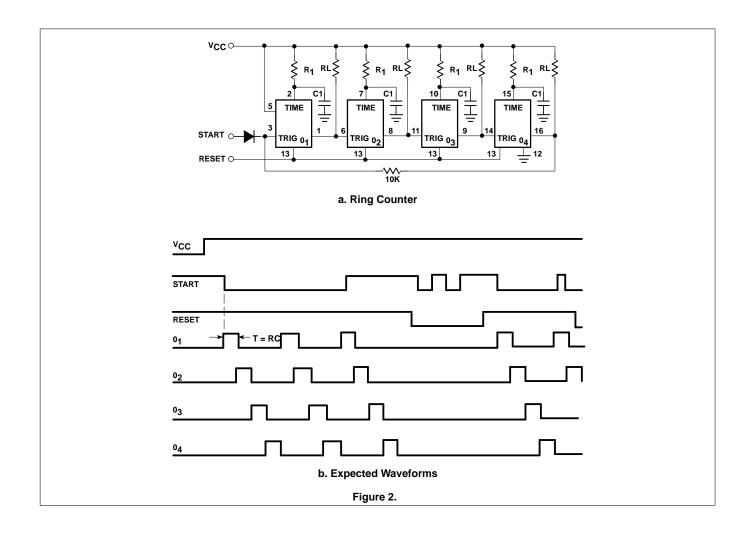
558 EQUIVALENT CIRCUIT





380

Quad timer NE558



381

This datasheet has been download from:

www.datasheetcatalog.com

Datasheets for electronics components.